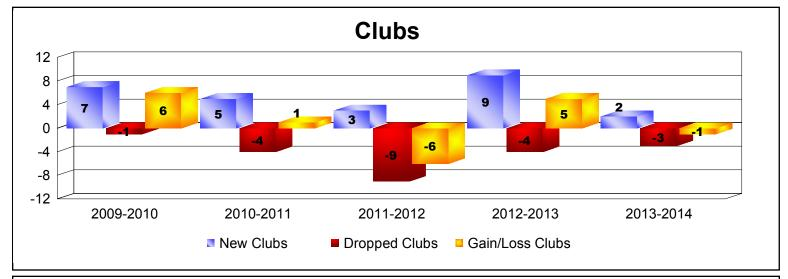
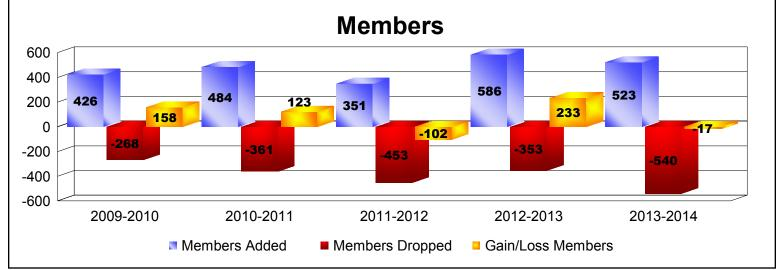
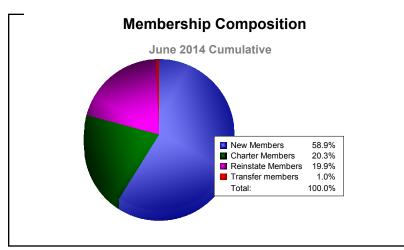
District 322 A

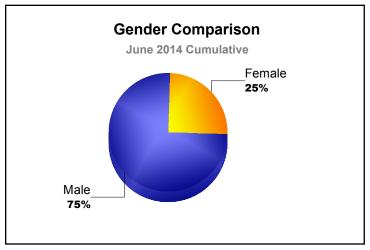
As of June 2014 Cumulative

Year	New Clubs	Dropped Clubs	Gain/ Loss Clubs	New Members	Charter Members	Reinstate Members	Transfer Members	Total Member Added	Total Members Dropped	Gain/ Loss Members
2009-2010	7	-1	6	240	178	6	2	426	-268	158
2010-2011	5	-4	1	332	138	14	0	484	-361	123
2011-2012	3	-9	-6	255	88	5	3	351	-453	-102
2012-2013	9	-4	5	338	222	21	5	586	-353	233
2013-2014	2	-3	-1	308	106	104	5	523	-540	-17
Average	5	-4	1	295	146	30	3	474	-395	79









MBR0065 Page 1 of 1 9/2/2014 12:30:24PM